
Manitou Springs Middle School



415 El Monte Place

Manitou Springs, CO 80829

Year Built: 1976

Site Area: 16.65 acres

Total Number of Buildings: 1

Number of Detached Buildings: 0

Total Building Area: 42,500

Main Building Area: 42,500

Detached Building(s): N/A

CDE Capacity: 430

Current 2024-2025 Enrollment: 275

Grades Served: 6-8

CDE FDI Score: 0.75

Project Summary: The Manitou Springs Middle School is a 1-story building located in Manitou Springs, Colorado. The school serves students, grades 6-8. There have been additions and limited renovations. The total building consists of 42,500 SF. The 1976 portion of the school is 35,904 SF, which includes a 2,035 SF basement that is used to hold classes. The 1989 addition consists of 3,866 SF, it added classrooms and industrial arts space. In 2002, 2,015 SF was added. It includes two classrooms. The science classrooms were renovated, and the industrial arts space was remodeled into a student commons area. The school has administration offices, gym, commons, library, classrooms, and locker rooms. The school does not have a kitchen and brings food in from an offsite location. Students have art and music classes at the SILK building located across the property. This building is shared with the high school and main district administration offices. It will be captured with the high school assessment. The school is surrounded by residential houses and other school district buildings including Manitou Springs HS. The information was provided by an onsite facility assessment, construction documents, and school staff input.



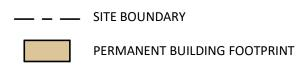
MANITOU MIDDLE SCHOOL

scale: 1" = 200'-0"

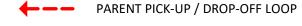
KEY PLAN LEGEND

- 1. MANITOU MIDDLE SCHOOL
- 2. SILC BUILDING
- 3. MANITOU HIGH SCHOOL
- 4. TRACK AND FIELD
- 5. TRAIL CONNECTION
- 6. UPPER PLAYFIELD
- 7. STAFF PARKING
- 8. STAFF/VISITOR PARKING
- 9. COMPETITION FOOTBALL FIELD
- 10. ZONED FOR RESIDENTIAL

SITE PLAN LEGEND



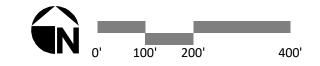
MODULAR BUILDING FOOTPRINT



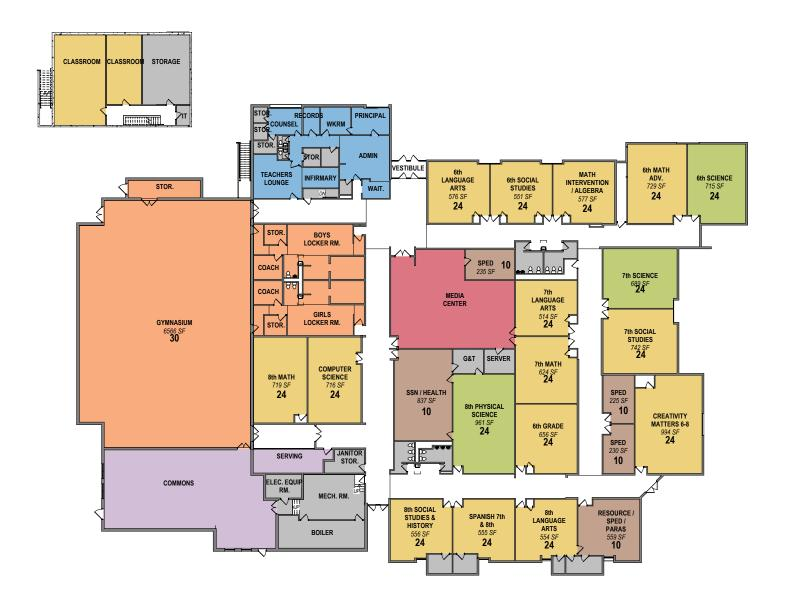
BUS PICK-UP / DROP-OFF



DISTRICT SERVICE DRIVE / ENTRY







TOTAL FUNCTIONAL CAPACITY WITH SILC = 460

SILC Capacity: 188 Students / 2 (Middle and High School) = 94 Students

TOTAL BUILDING CAPACITY = 488 TOTAL FUNCTIONAL CAPACITY = 366

Functional capacity of a school must accurately describe the student capacity based on both facility and educational program goals for a specific school. Operational factors are considered including: academic schedule flexibility, teacher academic planning, and bell schedules. The functional capacity factor for middle schools (6/8 PERIODS = 0.75).

CURRENT ENROLLMENT / FUNCTIONAL CAPACITY = 75%

Current Enrollment (6-8) = 275

CDE recommended classroom size per grade levels: 6th-8th is 840 SF

Current average classroom sizes:

6th-8th is 647 SF



| CLASSROOM CAPACITYY | | | | | | | | | |
|---------------------|------|----------|----------|----------|------------|--|--|--|--|
| | | | | | SUBTOTAL | | | | |
| | | BUILDING | CDE | CDE | FUNCTIONAL | | | | |
| CLASSROOM | AREA | CAPACITY | SF/PUPIL | CAPACITY | CAPACITY | | | | |

| CLASSRUUW | AKEA | CAPACITY | 3F/PUPIL | CAPACITY | CAPACITY |
|-----------------------------------|---------|----------|----------|----------|----------|
| | | | | | |
| Instructional Areas | | | | | |
| 6th GRADE | 656 SF | 24 | 28 | 23 | 24 |
| 6th LANGUAGE ARTS | 576 SF | 24 | 28 | 21 | 24 |
| 6th MATH ADV. | 729 SF | 24 | 28 | 26 | 24 |
| 6th SOCIAL STUDIES | 551 SF | 24 | 28 | 20 | 24 |
| 7th LANGUAGE ARTS | 514 SF | 24 | 28 | 18 | 24 |
| 7th MATH | 624 SF | 24 | 28 | 22 | 24 |
| 7th SOCIAL STUDIES | 742 SF | 24 | 28 | 27 | 24 |
| 8th LANGUAGE ARTS | 554 SF | 24 | 28 | 20 | 24 |
| 8th MATH | 719 SF | 24 | 28 | 26 | 24 |
| 8th SOCIAL STUDIES & HISTORY | 556 SF | 24 | 28 | 20 | 24 |
| COMPUTER SCIENCE | 716 SF | 24 | 32 | 22 | 24 |
| CREATIVITY MATTERS 6-8 | 994 SF | 24 | 32 | 31 | 24 |
| MATH INTERVENTION / ALGEBRA | 577 SF | 24 | 28 | 21 | 24 |
| SPANISH 7th & 8th | 555 SF | 24 | 37 | 15 | 24 |
| Instructional Areas: 14 | 9064 SF | 336 | | 311 | 336 |
| PE/Athletics | | | | | |
| GYMNASIUM | 6566 SF | 30 | 0 | | 30 |
| PE/Athletics: 1 Science | 6566 SF | 30 | | 0 | 30 |
| 6th SCIENCE | 715 SF | 24 | 40 | 18 | 24 |
| 7th SCIENCE | 689 SF | 24 | 40 | 17 | 24 |
| 8th PHYSICAL SCIENCE | 961 SF | 24 | 40 | 24 | 24 |
| Science: 3 Special Education | 2366 SF | 72 | | 59 | 72 |
| RESOURCE / SPED / PARAS | 559 SF | 10 | 37 | 15 | 10 |
| SPED | 235 SF | 10 | 37 | 6 | 10 |
| SPED | 225 SF | 10 | 37 | 6 | 10 |
| SPED | 230 SF | 10 | 37 | 6 | 10 |
| SSN / HEALTH | 837 SF | 10 | 37 | 23 | 10 |
| Special Education: 5 | 2086 SF | 50 | | 56 | 50 |
| | | | | | |

20082





EDUCATIONAL DEPARTMENT LEGEND

BREAKOUT SPACE DINING / COMMONS

PE / ATHLETICS SPECIAL EDUCATION

SUPPORT / INTERVENTION

LIBRARY INFORMATION CENTER

ADMINISTRATION INSTRUCTIONAL AREAS

ARTS / CTE

SCIENCE

PRE-K

427