Ridgway School District R-2 Master Plan - Survey

Tuesday, January 21, 2020



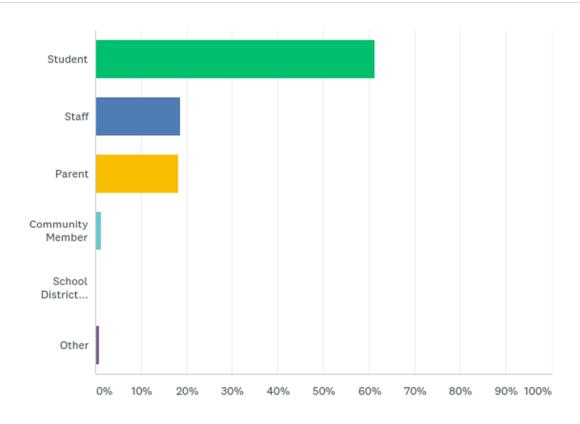
248

Total Responses

Date Created: Saturday, November 16, 2019

Complete Responses: 248

Q1: My relationship to the school is:

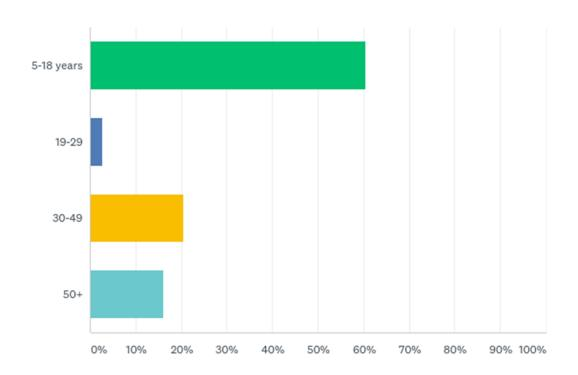


Q1: My relationship to the school is:

ANSWER CHOICES	RESPONSES	
Student	61.29%	152
Staff	18.55%	46
Parent	18.15%	45
Community Member	1.21%	3
School District Volunteer	0.00%	0
Other	0.81%	2
TOTAL		248

Q2: Please indicate your age bracket:

Answered: 248 Skipped: 0

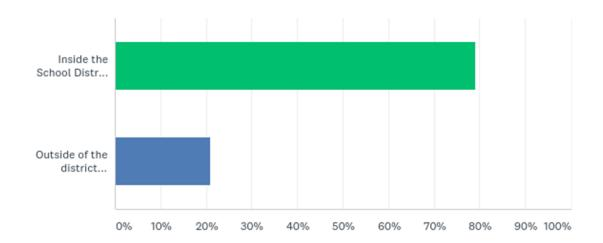


Powered by SurveyMonkey^o

Q2: Please indicate your age bracket:

ANSWER CHOICES	RESPONSES	
5-18 years	60.48%	150
19-29	2.82%	7
30-49	20.56%	51
50+	16.13%	40
TOTAL		248

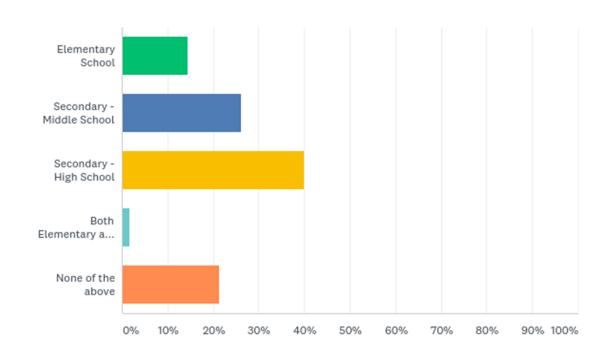
Q3: The location of your primary residence is:



Q3: The location of your primary residence is:

ANSWER CHOICES	RESPONSES	
Inside the School District attendance area	79.03%	196
Outside of the district boundaries	20.97%	52
TOTAL	:	248

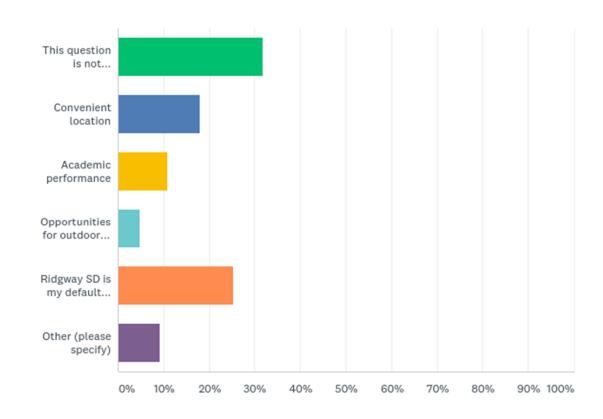
Q4: I am or I have a child in the _____ at Ridgway School District.



Q4: I am or I have a child in the _____ at Ridgway School District.

ANSWER CHOICES	RESPONSES
Elementary School	14.52% 36
Secondary - Middle School	26.21% 65
Secondary - High School	39.92 % 99
Both Elementary and Secondary	1.61% 4
None of the above	21.37 % 53
Total Respondents: 248	

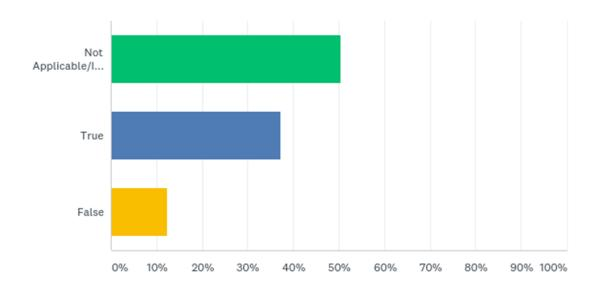
Q5: If applicable, I attend or send my child to Ridgway School District primarily because:



Q5: If applicable, I attend or send my child to Ridgway School District primarily because:

ANSWER CHOICES		RESPONSES	
This question is not applicable to me	31.88%	73	
Convenient location	17.90%	41	
Academic performance	10.92%	25	
Opportunities for outdoor education in addition to academics	4.80%	11	
Ridgway SD is my default school district	25.33%	58	
Other (please specify)	9.17%	21	
TOTAL		229	

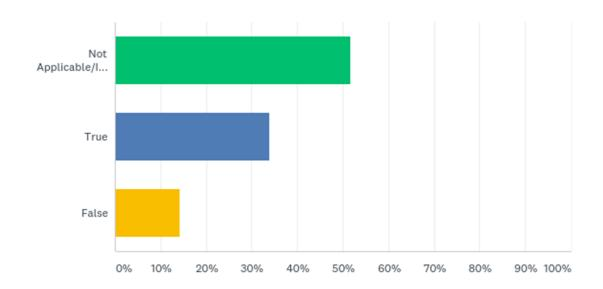
Q6: Elementary School: In general, classroom physical size and layout are adequate to meet the educational needs of students at Ridgway School District.(Questions relating to the Secondary School will follow in the second half of the survey)



Q6: Elementary School: In general, classroom physical size and layout are adequate to meet the educational needs of students at Ridgway School District.(Questions relating to the Secondary School will follow in the second half of the survey)
Answered: 204 Skipped: 44

ANSWER CHOICES	RESPONSES
Not Applicable/I don't know	50.49% 103
True	37.25% 76
False	12.25% 25
TOTAL	204

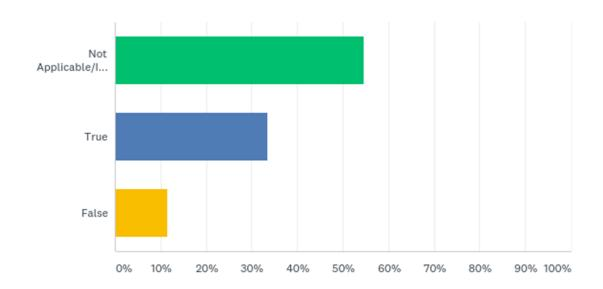
Q7: Elementary School: The physical education facilities at Ridgway School district are adequate.



Q7: Elementary School: The physical education facilities at Ridgway School district are adequate.

ANSWER CHOICES	RESPONSES
Not Applicable/I don't know	51.72% 105
True	33.99% 69
False	14.29% 29
TOTAL	203

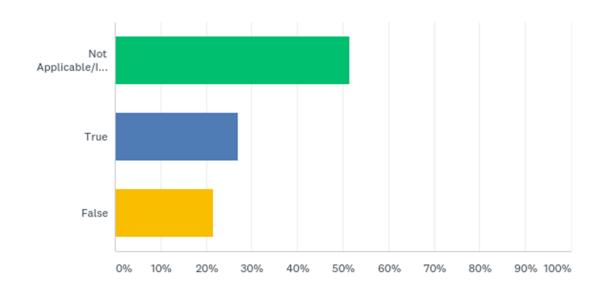
Q8: Elementary School: The cafeteria, serving and kitchen facilities are adequate.



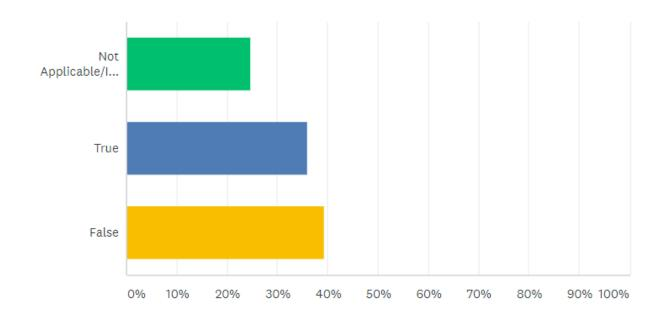
Q8: Elementary School: The cafeteria, serving and kitchen facilities are adequate.

ANSWER CHOICES	RESPONSES
Not Applicable/I don't know	54.50 % 109
True	33.50 % 67
False	11.50% 23
TOTAL	200

Q9: Elementary School: The parking, bus drop-off and parent drop-off system is adequate for the school needs.



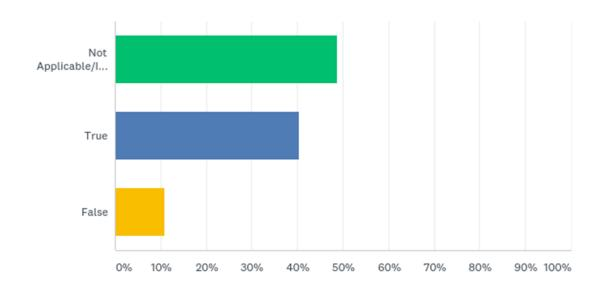
Q9: Elementary School: The parking, bus drop-off and parent drop-off system is adequate for the school needs. (Excluding Student Responses)



Q9: Elementary School: The parking, bus drop-off and parent drop-off system is adequate for the school needs.

ANSWER CHOICES	RESPONSES
Not Applicable/I don't know	51.47% 105
True	26.96% 55
False	21.57% 44
TOTAL	204

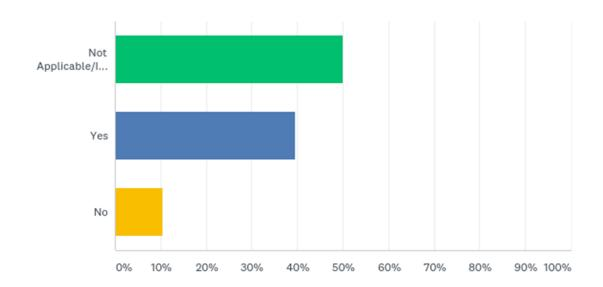
Q10: Elementary School: The outdoor play and recreation spaces are adequate.



Q10: Elementary School: The outdoor play and recreation spaces are adequate.

ANSWER CHOICES	RESPONSES
Not Applicable/I don't know	48.76 % 98
True	40.30% 81
False	10.95% 22
TOTAL	201

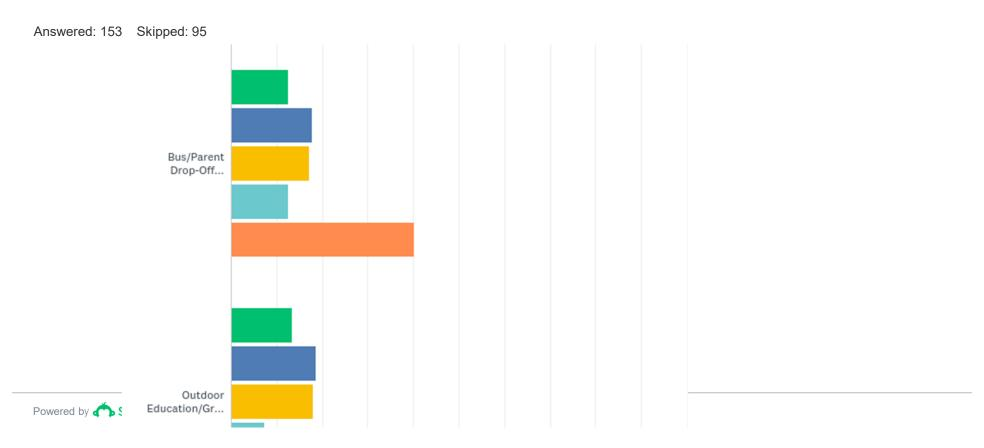
Q11: Elementary School: Do you feel that Ridgway School facilities are safe and secure?



Q11: Elementary School: Do you feel that Ridgway School facilities are safe and secure?

ANSWER CHOICES	RESPONSES
Not Applicable/I don't know	50.00% 101
Yes	39.60% 80
No	10.40% 21
TOTAL	202

Q12: Elementary School: Indicate how urgently you feel the following potential facility needs require addressing. (You may skip this question if it is not applicable to you).



Q12: Elementary School: Indicate how urgently you feel the following potential facility needs require addressing. (You may skip this question if

it is not applicable to you).

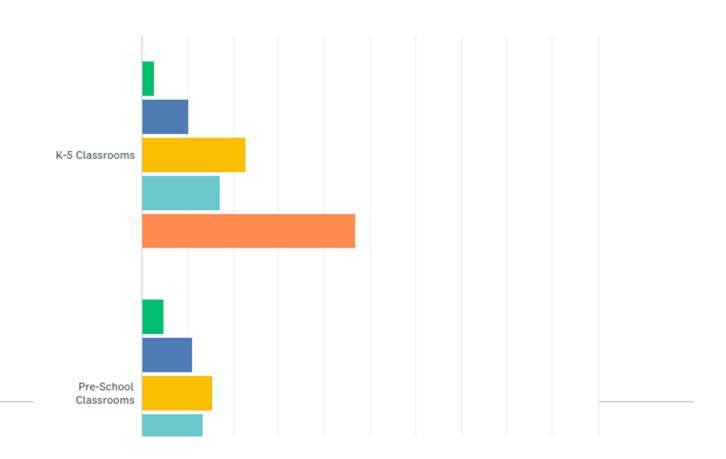
Answered: 153 Skipped: 95

-9- (-9	J. 11131					
NOT IMPORTANT	FAIRLY IMPORTANT	SOMEWHAT IMPORTANT	URGENT	I DON'T KNOW	TOTAL	WEIGHTED AVERAGE
12.50% 19	17.76% 27	17.11% 26	12.50% 19	40.13% 61	152	3.50
13.33% 20	18.67% 28	18.00% 27	7.33% 11	42.67% 64	150	3.47
18.54% 28	15.23% 23	15.89% 24	7.28% 11	43.05% 65	151	3.41
7.28% 11	15.23% 23	18.54% 28	19.21% 29	39.74% 60	151	3.69
2.65% 4	13.25% 20	15.23% 23	21.19 % 32	47.68% 72	151	3.98
6.58% 10	19.08% 29	17.76% 27	9.21% 14	47.37% 72	152	3.72
7.33%	10.67%	14.00% 21	13.33% 20	54.67% 82	150	3.97
11.26%	13.25% 20	19.87% 30	13.25% 20	42.38% 64	151	3.62
6.58% 10	7.24% 11	21.71% 33	25.66% 39	38.82% 59	152	3.83
	12.50% 19 13.33% 20 18.54% 28 7.28% 11 2.65% 4 6.58% 10 7.33% 11 11.26% 17 6.58%	IMPORTANT IMPORTANT 12.50% 19 17.76% 27 13.33% 20 18.67% 28 18.54% 28 15.23% 23 7.28% 11 15.23% 23 2.65% 4 13.25% 29 7.33% 11 10.67% 16 11.26% 17 13.25% 20 6.58% 7.24%	IMPORTANT IMPORTANT IMPORTANT 12.50% 17.76% 17.11% 26 27 26 13.33% 18.67% 18.00% 20 28 27 18.54% 15.23% 15.89% 28 23 24 7.28% 15.23% 18.54% 11 23 28 2.65% 13.25% 15.23% 4 20 23 6.58% 19.08% 17.76% 27 7.33% 10.67% 14.00% 11 16 21 11.26% 13.25% 19.87% 17 20 30 6.58% 7.24% 21.71%	IMPORTANT IMPORTANT IMPORTANT 12.50% 17.76% 17.11% 12.50% 19 27 26 19 13.33% 18.67% 18.00% 7.33% 20 28 27 11 18.54% 15.23% 15.89% 7.28% 28 23 24 11 7.28% 15.23% 18.54% 19.21% 29 23 21.19% 29 2.65% 13.25% 15.23% 21.19% 32 6.58% 19.08% 17.76% 9.21% 14 7.33% 10.67% 14.00% 13.33% 1 11 16 21 20 11.26% 13.25% 19.87% 13.25% 17 20 30 20 6.58% 7.24% 21.71% 25.66%	IMPORTANT IMPORTANT IMPORTANT DON'T KNOW 12.50% 17.76% 17.11% 12.50% 40.13% 19 27 26 19 61 13.33% 18.67% 18.00% 7.33% 42.67% 64 18.54% 15.23% 15.89% 7.28% 43.05% 65 7.28% 15.23% 18.54% 19.21% 39.74% 60 2.65% 13.25% 15.23% 21.19% 47.68% 72 6.58% 19.08% 17.76% 9.21% 47.37% 72 7.33% 10.67% 14.00% 13.33% 54.67% 82 11 16 21 20 82 11.26% 13.25% 19.87% 13.25% 42.38% 17 20 30 20 64 6.58% 7.24% 21.71% 25.66% 38.82%	IMPORTANT IMPORTANT IMPORTANT DON'T KNOW 12.50% 17.76% 17.11% 12.50% 40.13% 19 27 26 19 61 152 13.33% 18.67% 18.00% 7.33% 42.67% 1 64 150 18.54% 15.23% 15.89% 7.28% 43.05% 151 7.28% 15.23% 18.54% 29 39.74% 60 151 2.65% 13.25% 15.23% 21.19% 47.68% 72 151 6.58% 19.08% 17.76% 9.21% 47.37% 151 7.33% 10.67% 14.00% 13.33% 54.67% 152 7.33% 10.67% 14.00% 13.33% 54.67% 150 11.26% 13.25% 19.87% 13.25% 42.38% 150 11.26% 13.25% 19.87% 30.25.66% 38.82%

facilities to perform their intended function. (You may skip this question if it is not applicable to you).

Answered: 145 Skipped: 103

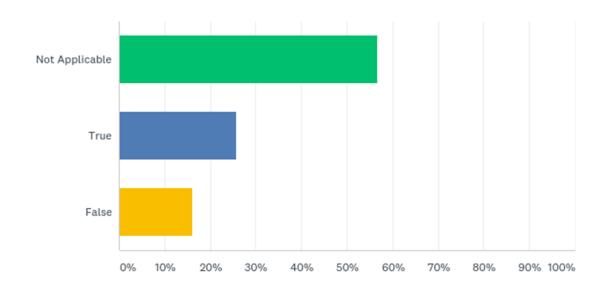
Powered by SurveyMonkey®



Q13: Elementary School: Rate your overall satisfaction with the following facilities to perform their intended function. (You may skip this question if it is not applicable to you). DISSATISFIED SOMEWHAT SOMEWHAT VERY I DON'T TOTAL WEIGHTED

e to you).	DISSATISFIED	DISSATISFIED	SATISFIED	SATISFIED	KNOW/NA	TOTAL	AVERAGE
K-5 Classrooms	2.76%	10.34%	22.76%	17.24%	46.90%		
	4	15	33	25	68	145	3.03
Pre-School	4.90%	11.19%	15.38%	13.29%	55.24%		
Classrooms	7	16	22	19	79	143	2.83
Library/Media	1.41%	4.23%	19.72%	30.99%	43.66%		
Center	2	6	28	44	62	142	3.42
Restrooms	6.25%	8.33%	27.78%	13.89%	43.75%		
	9	12	40	20	63	144	2.88
Commons/Cafeteria	4.14%	11.03%	29.66%	13.79%	41.38%		
	6	16	43	20	60	145	2.91
Gymnasium	3.45%	10.34%	22.07%	21.38%	42.76%		
•	5	15	32	31	62	145	3.07
Administration	0.69%	8.33%	21.53%	16.67%	52.78%		
Offices	1	12	31	24	76	144	3.15
Music Rooms	1.39%	5.56%	17.36%	31.25%	44.44%		
	2	8	25	45	64	144	3.41
Art Room	2.78%	5.56%	13.19%	31.94%	46.53%		
	4	8	19	46	67	144	3.39
Science Classrooms	5.63%	9.86%	11.97%	14.08%	58.45%		
	8	14	17	20	83	142	2.83
Playground	2.10%	9.09%	18.18%	30.77%	39.86%		
	3	13	26	44	57	143	3.29
Special Education	2.11%	12.68%	13.38%	7.04%	64.79%		
Spaces	3	18	19	10	92	142	2.72

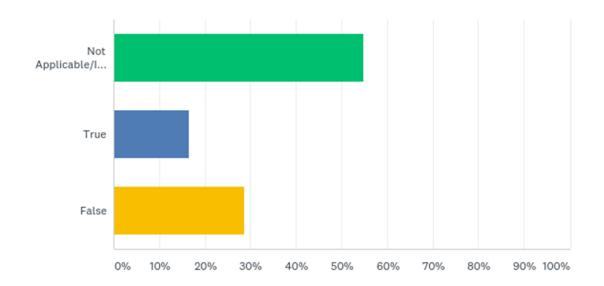
Q14: Elementary School: The general age and condition of the facilities at Ridgway School District limit academic opportunities and performance.



Q14: Elementary School: The general age and condition of the facilities at Ridgway School District limit academic opportunities and performance.

ANSWER CHOICES	RESPONSES	
Not Applicable	56.68%	106
True	25.67%	48
False	16.04%	30
TOTAL		187

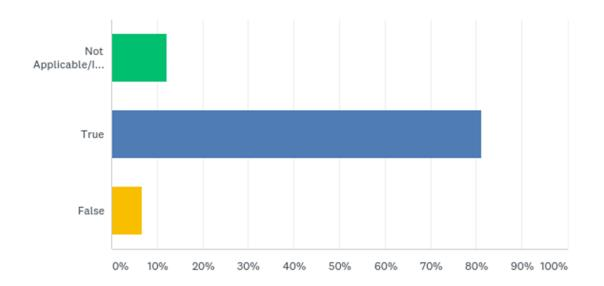
Q15: Elementary School: I am concerned that the buildings at the Ridgway School District do not provide a safe and healthy environment for students.



Ridgway School District do not provide a safe and healthy environment for students.

ANSWER CHOICES	RESPONSES
Not Applicable/I don't know	54.79% 103
True	16.49% 31
False	28.72% 54
TOTAL	188

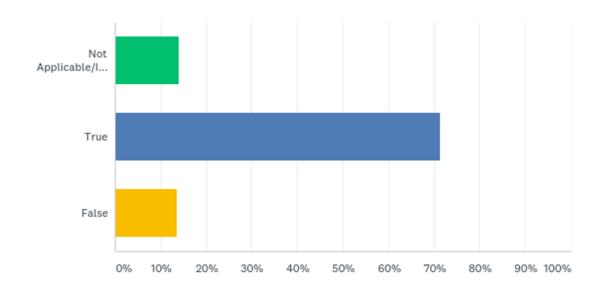
Q16: Secondary School: In general, classroom physical size and layout are adequate to meet the educational needs of students at Ridgway School District.



are adequate to meet the educational needs of students at Ridgway School District.

ANSWER CHOICES	RESPONSES	
Not Applicable/I don't know	12.18%	29
True	81.09%	193
False	6.72%	16
TOTAL		238

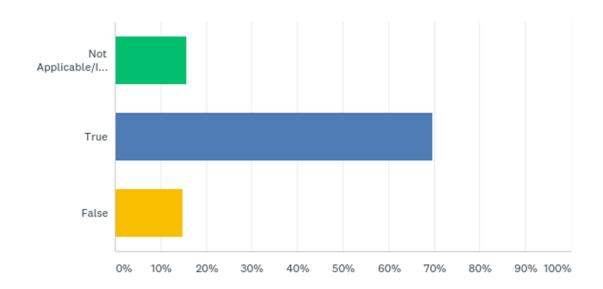
Q17: Secondary School: The athletic facilities at Ridgway School district are adequate.



Q17: Secondary School: The athletic facilities at Ridgway School district are adequate.

ANSWER CHOICES	RESPONSES
Not Applicable/I don't know	13.92 % 33
True	71.31% 169
False	13.50% 32
TOTAL	237

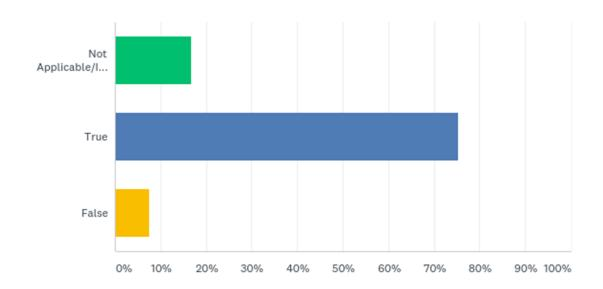
Q18: Secondary School: The cafeteria, serving and kitchen facilities are adequate.



Q18: Secondary School: The cafeteria, serving and kitchen facilities are adequate.

ANSWER CHOICES	RESPONSES	
Not Applicable/I don't know	15.61%	37
True	69.62%	165
False	14.77%	35
TOTAL		237

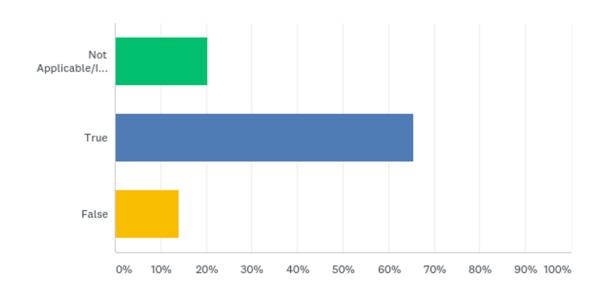
Q19: Secondary School: The parking, bus drop-off and parent drop-off system is adequate for the school needs.



Q19: Secondary School: The parking, bus drop-off and parent drop-off system is adequate for the school needs.

ANSWER CHOICES	RESPONSES
Not Applicable/I don't know	16.81% 40
True	75.21% 179
False	7.56 % 18
TOTAL	238

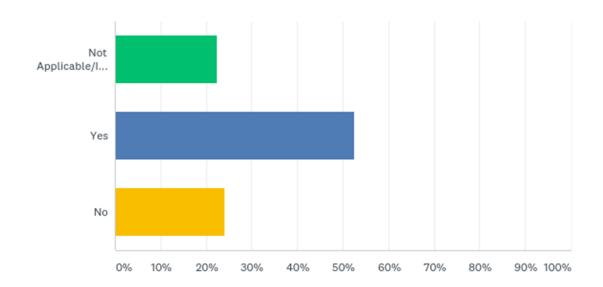
Q20: Secondary School: The outdoor education and recreation spaces are adequate.



Q20: Secondary School: The outdoor education and recreation spaces are adequate.

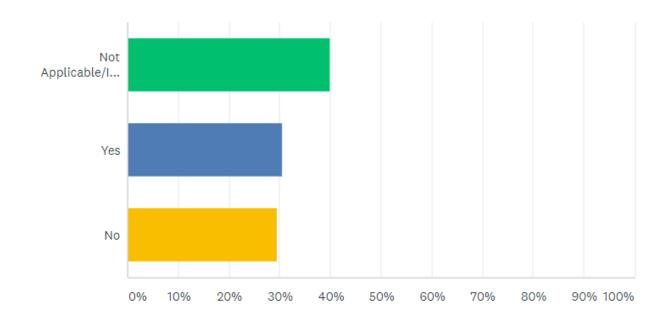
ANSWER CHOICES	RESPONSES
Not Applicable/I don't know	20.25% 48
True	65.40 % 155
False	13.92 % 33
TOTAL	237

Q21: Secondary School: The performing arts spaces are adequate.



Q21: Secondary School: The performing arts spaces are adequate.

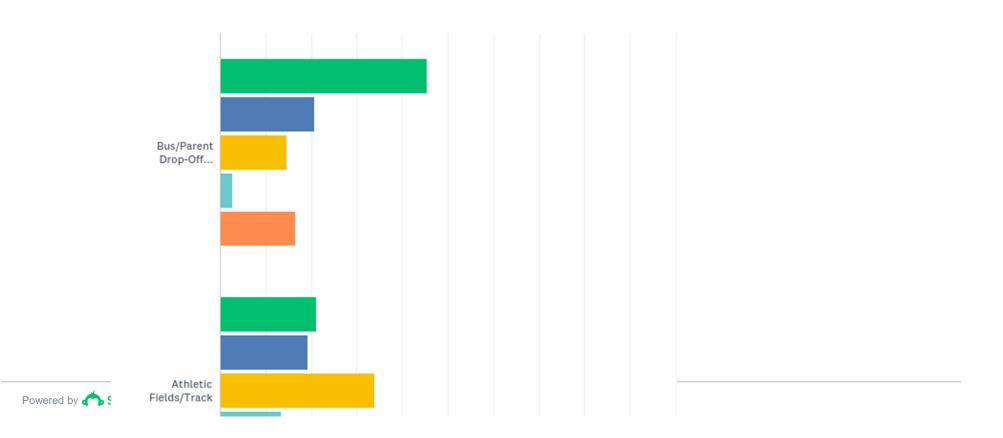
(Excluding Student Responses)



Q21: Secondary School: The performing arts spaces are adequate.

ANSWER CHOICES	RESPONSES
Not Applicable/I don't know	22.46 % 53
Yes	52.54 % 124
No	24.15 % 57
TOTAL	236

potential facility needs require addressing. (You may skip this question if it is not applicable to you).



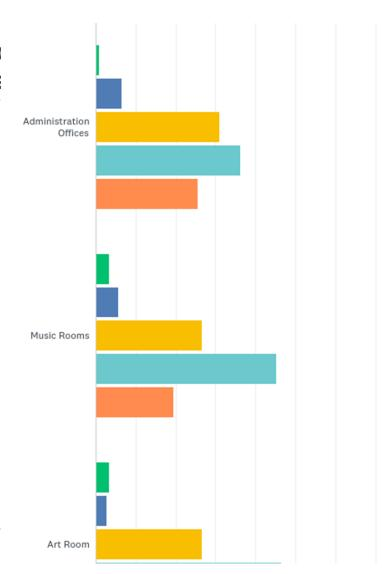
Q22: Secondary School: Indicate how urgently you feel the following potential facility needs require addressing. (You may skip this question if

it is not applicable to you).

	9 (
	NOT IMPORTANT	FAIRLY IMPORTANT	SOMEWHAT IMPORTANT	URGENT	I DON'T KNOW	TOTAL	WEIGHTED AVERAGE
Bus/Parent Drop-Off Improvements	45.41% 99	20.64% 45	14.68% 32	2.75% 6	16.51% 36	218	2.24
Athletic Fields/Track	21.10% 46	19.27% 42	33.94% 74	13.30% 29	12.39% 27	218	2.77
Front Office location for security and supervision	46.48% 99	15.96% 34	15.96% 34	7.51% 16	14.08% 30	213	2.27
General Building renewal (finishes)	32.72% 71	20.28% 44	24.88% 54	8.29% 18	13.82% 30	217	2.50
Electrical systems, Heating, Ventilation and Air- Conditioning systems	21.46% 47	20.55% 45	21.92% 48	18.72% 41	17.35% 38	219	2.90
Kitchen, Serving and Cafeteria Improvements	26.61% 58	19.72% 43	27.98% 61	10.55% 23	15.14% 33	218	2.68
Plumbing systems	30.70% 66	19.07% 41	18.60% 40	7.91%	23.72% 51	215	2.75
Technology upgrades	20.28% 44	21.66% 47	26.73% 58	17.05% 37	14.29% 31	217	2.83
Educational spaces that support 21st century learning	13.36% 29	22.58% 49	28.57% 62	19.82% 43	15.67% 34	217	3.02

facilities to perform if it is not applicate

Answered: 219 Skipped: 29



this question

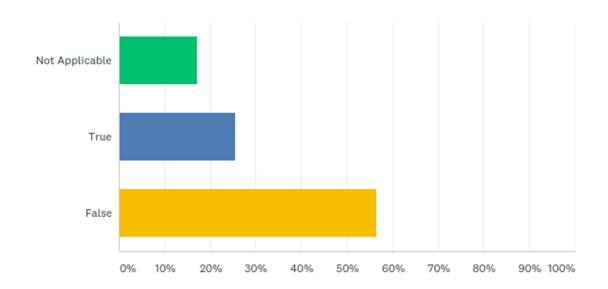
Powered by SurveyMonkey^o

Q23: Secondary School: Rate your overall satisfaction with the following facilities to perform their intended function. (You may skip this question

if it is not applicable to you).

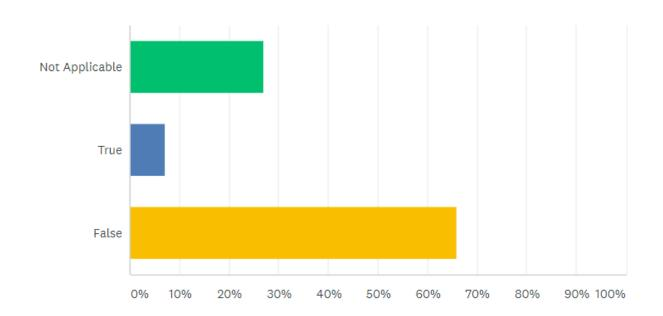
	•	_	_	_			
	DISSATISFIED	SOMEWHAT DISSATISFIED	SOMEWHAT SATISFIED	VERY SATISTIED	I DON'T KNOW/NA	TOTAL	WEIGHTEI AVERAGE
Classrooms	0.93%	4.65%	35.81%	47.44%	11.16%		
	2	10	77	102	24	215	3.4
Science	3.70%	6.94%	33.80%	39.81%	15.74%		
Labs/Rooms	8	15	73	86	34	216	3.3
Library/Media	3.26%	18.14%	37.67%	28.84%	12.09%		
Center	7	39	81	62	26	215	3.0
Restrooms	6.51%	13.02%	37.67%	32.09%	10.70%		
	14	28	81	69	23	215	3.0
Commons/Cafeteria	2.76%	10.14%	37.79%	39.63%	9.68%		
	6	22	82	86	21	217	3.2
Corridors/Lockers	1.84%	6.91%	37.79%	42.40%	11.06%		
	4	15	82	92	24	217	3.3
Gymnasium	0.46%	3.69%	22.58%	63.59%	9.68%		
	1	8	49	138	21	217	3.6
Locker Rooms	6.54%	16.36%	29.91%	26.17%	21.03%		
	14	35	64	56	45	214	2.9
Administration	0.93%	6.48%	31.02%	36.11%	25.46%	24.5	
Offices	2	14	67	78	55	216	3.3
Music Rooms	3.26%	5.58%	26.51%	45.12%	19.53%	545	
	7	12	57	97	42	215	3.4
Art Room	3.26%	2.79%	26.51%	46.51%	20.93%	215	2.4
		6	57	100	45	215	3.4
Special Education Rooms	2.78%	4.17%	15.28% 33	26.85%	50.93%	216	2.3
		_		58	110	716	3.3
Sports Field/Track	10.14% 22	16.13% 35	32.72%	24.42% 53	16.59% 36	217	2.0
			71				2.8
Outdoor education/Green	8.88% 19	13.55%	30.37% 65	25.23% 54	21.96% 47	214	2.0
space	19	29	60	54	47	214	2.9

Q24: Secondary School: The general age and condition of the facilities at Ridgway School District limit academic opportunities and performance.



Q24: Secondary School: The general age and condition of the facilities at Ridgway School District limit academic opportunities and performance.

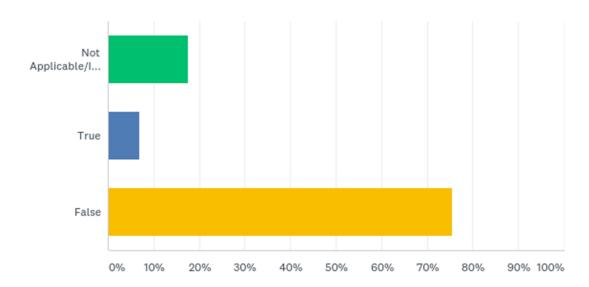
(Excluding Student Responses)



Q24: Secondary School: The general age and condition of the facilities at Ridgway School District limit academic opportunities and performance.

ANSWER CHOICES	RESPONSES	
Not Applicable	17.24%	40
True	25.43%	59
False	56.47%	131
TOTAL		232

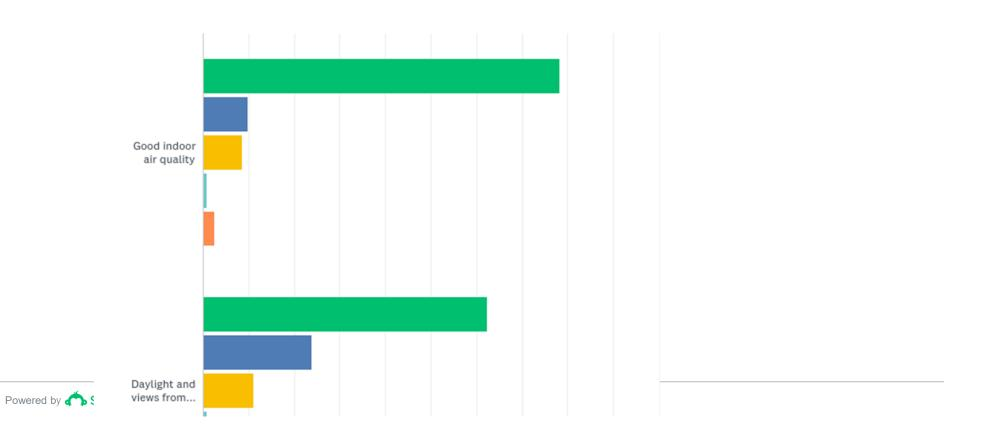
Q25: Secondary School: I am concerned that the buildings at the Ridgway School District do not provide a safe and healthy environment for students.



Ridgway School District do not provide a safe and healthy environment for students.

ANSWER CHOICES	RESPONSES	
Not Applicable/I don't know	17.60% 41	1
True	6.87%	5
False	75.54 % 176	5
TOTAL	233	3

Q26: All School Buildings: How important do you feel it is to have the following in the Ridgway Schools?



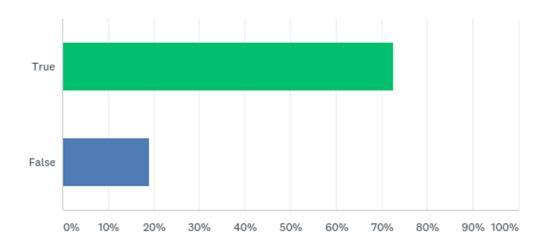
Q26: All School Buildings: How important do you feel it is to have the following in the Ridgway Schools?

		VERY IMPORTANT	SOMEWHAT IMPORTANT	NEUTRAL	NOT IMPORTANT	(NO LABEL)	TOTAL	WEIGHTED AVERAGE
1	Good indoor air quality	78.28% 191	9.84% 24	8.61% 21	0.82% 2	2.46% 6	244	1.39
4	Daylight and views from classrooms	62.30% 152	23.77% 58	11.07% 27	0.82%	2.05 % 5	244	1.57
2	Energy efficient buildings	69.42% 168	19.42% 47	7.02% 17	2.07% 5	2.07% 5	242	1.48
3	Secure campuses	68.44% 167	15.57% 38	10.25% 25	2.87% 7	2.87% 7	244	1.56
5	Spaces that support 21st century learning	61.07% 149	23.36% 57	9.43% 23	3.28% 8	2.87% 7	244	1.64
6	Playground/Outdoor play spaces	51.65% 125	24.38% 59	16.53% 40	5.37% 13	2.07% 5	242	1.82
7	Teacher Housing	44.63% 108	26.03% 63	16.94% 41	6.61% 16	5.79% 14	242	2.03

Q26: All School Buildings: How important do you feel it is to have the following in the Ridgway Schools? (Excluding Students)

	•	VERY IMPORTANT	SOMEWHAT IMPORTANT	NEUTRAL ▼	NOT IMPORTANT	(NO LABEL)	TOTAL ▼	WEIGHTED _ AVERAGE
2	 Good indoor air quality 	90.43% 85	6.38% 6	1.06% 1	0.00%	2.13% 2	94	1.17
6	 Daylight and views from classrooms 	69.15% 65	24.47% 23	5.32% 5	0.00%	1.06% 1	94	1.39
3	 Energy efficient buildings 	81.91% 77	15.96% 15	1.06% 1	0.00%	1.06% 1	94	1.22
1	▼ Secure campuses	92.55% 87	5.32% 5	1.06% 1	0.00%	1.06% 1	94	1.12
5	 Spaces that support 21st century learning 	73.40% 69	19.15% 18	5.32% 5	1.06% 1	1.06% 1	94	1.37
4	 Playground/Outdoor play spaces 	72.34% 68	23.40% 22	2.13% 2	1.06% 1	1.06% 1	94	1.35
7	▼ Teacher Housing	57.45% 54	25.53% 24	10.64% 10	5.32% 5	1.06% 1	94	1.67

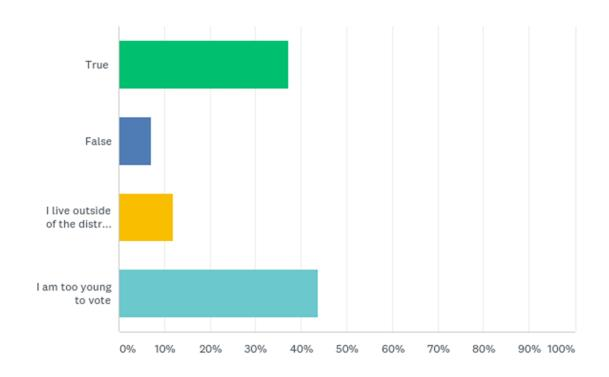
Q27: The District Office, which houses the roles of Superintendent, Personnel/Pupil Coordinator, Finance Manager, Transportation & Maintenance Director, Information Technology Director, and Assistant to the Superintendent and Board of Education has adequate space and is conveniently located.



the Superintendent and Board of Education has adequate space and is conveniently located.

ANSWER CHOICES	RESPONSES	
True	72.61%	167
False	19.13%	44
TOTAL		230

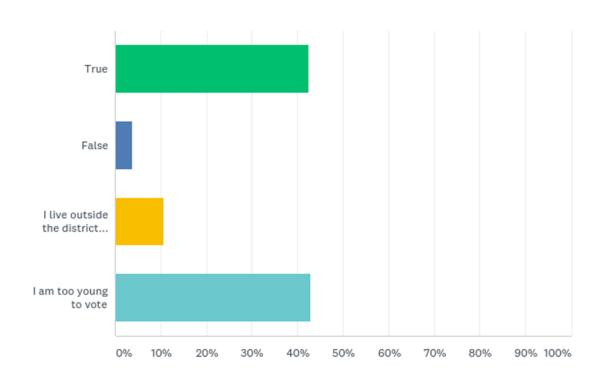
Q28: If the school district were to consider a tax measure to fund school improvements, I would support this measure.



Q28: If the school district were to consider a tax measure to fund school improvements, I would support this measure.

ANSWER CHOICES	RESPONS	RESPONSES	
True	37.19%	90	
False	7.02%	17	
I live outside of the district and would not be affected	11.98%	29	
I am too young to vote	43.80%	106	
TOTAL		242	

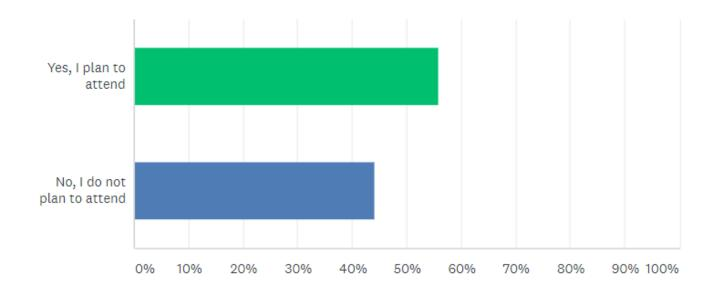
Q29: If the school district were to consider a mill levy for operational costs including increasing teacher salaries, I would support this measure.



Q29: If the school district were to consider a mill levy for operational costs including increasing teacher salaries, I would support this measure.

ANSWER CHOICES	RESPONSE	RESPONSES	
True	42.56%	103	
False	3.72%	9	
I live outside the district and would not be affected	10.74%	26	
I am too young to vote	42.98%	104	
TOTAL		242	

Q30: RTA will conduct a 1.5 hour community presentation about these survey results and other information concerning our facilities at the elementary school, Thursday, January 30th at 7pm. I plan to be in attendance at this meeting? (Excluding Students)



elementary school, Thursday, January 30th at 7pm. I plan to be in attendance at this meeting?

ANSWER CHOICES	RESPONSES
Yes, I plan to attend	29.75% 72
No, I do not plan to attend	70.25 % 170
TOTAL	242